Jean. M. Ratte, MD. ex-FRCS
Agence Recherche Épistémologie Appliquée
Centre Holonergétique
Montréal, Québec, Canada
www.holoener.com

The Human Body can measure what no instrument can do (Goethe)

- (Schrödinger + Heisenberg) Goethe = 0
- Localization is not explanation
- Correlation is not causation
- Association is not causation

Human Body as a Spectroscope

ABSORPTION = 4 fundamental interactions

EMISSION = 4 fundamental atoms (C.H.O.N)

4 nucléotides (A.G.T.C)

4 Pigments

4 neurotransmitters

Resonant cavity (amplifier)

Harmonic oscillator Manifold -» conformal mapping of cell microtubules to cardiovascular networks.

Vascular resonance is a real time in vivo biochemical bioassay

6 zones of vascular longitudinal resonance constitute a spherical dynamic system

VERTICAL AXIS OF ROTATION

•2 ulnar arteries

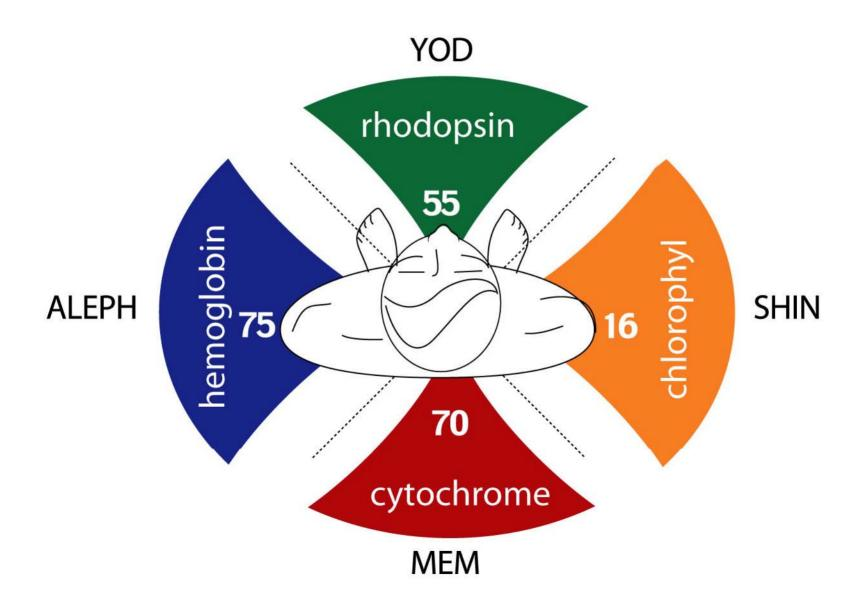
EQUATORIAL PLANE

- •2 radial arteries
- •2 pollicis arteries

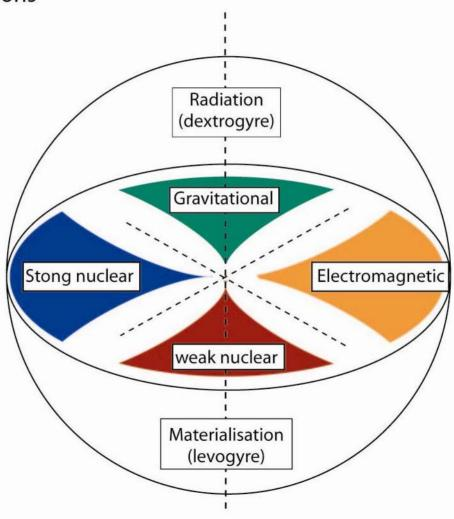
The 2 radial arteries resonate to ecto-endoderm or explicate order

The 2 pollicis arteries resonate to mesoderm or implicate order

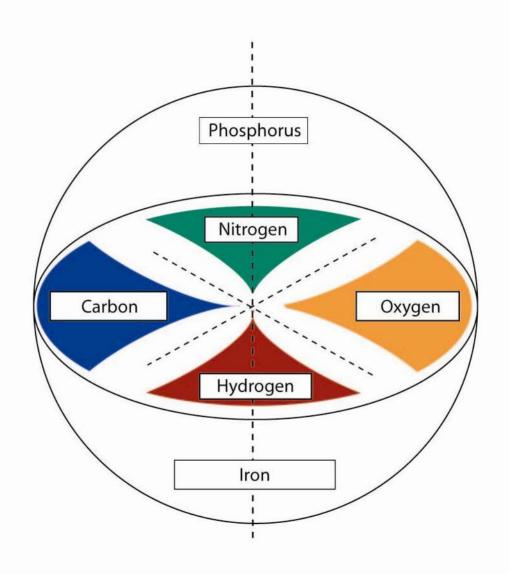
4 zones of biochemical pigment resonance



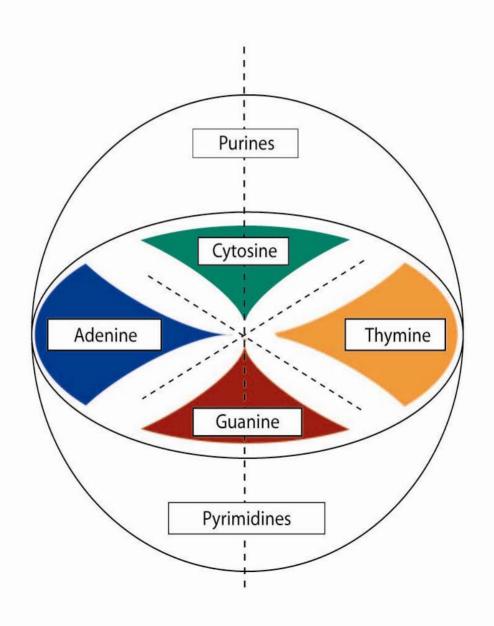
Fundamental Interactions



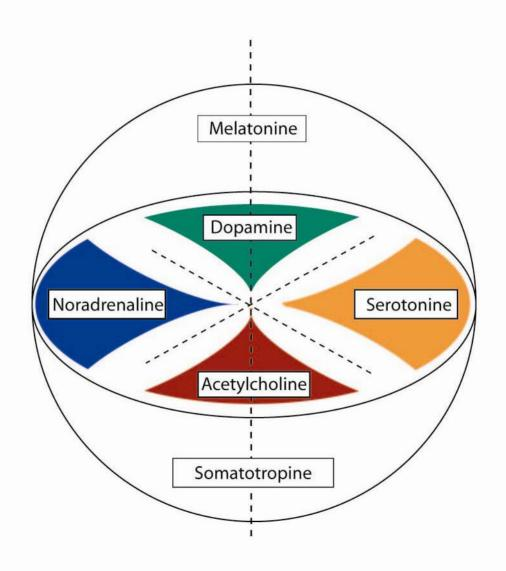
Atoms



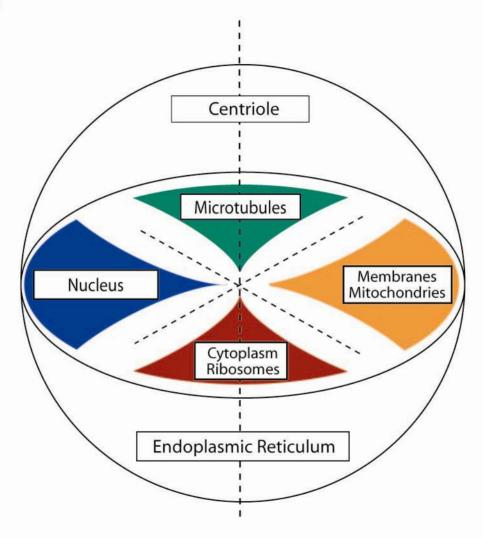
Nucleotides



Neurotransmitters

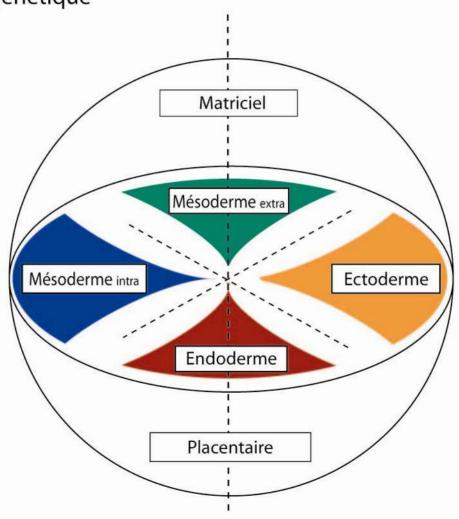


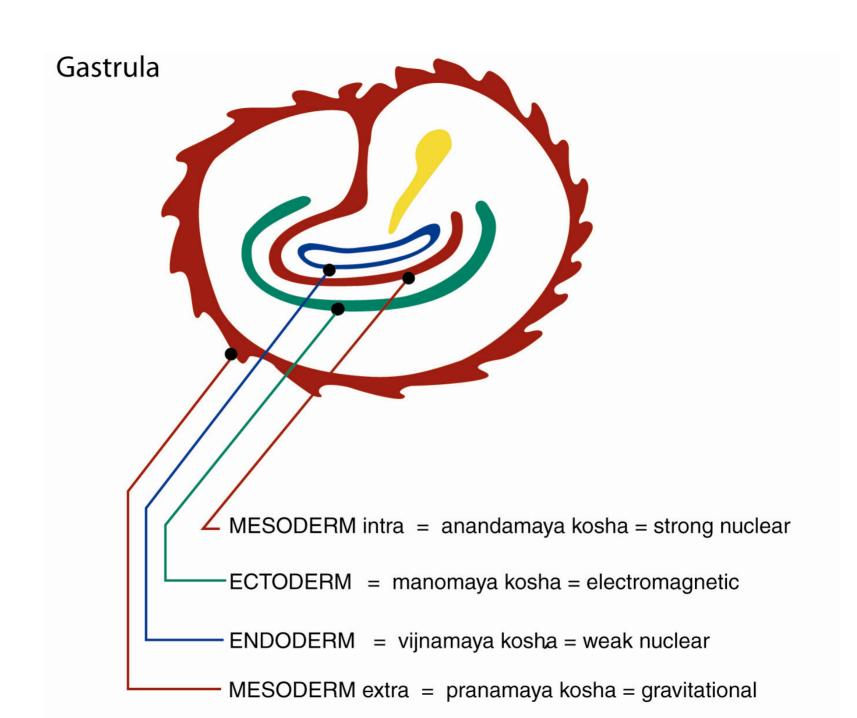
Cellular Organigram



Structure ontologique

Organigramme ontogénétique





RESONANCE between 4 fundamental interactions and 4 fundamental biologic layers

- Ectoderm = electro-magnetic
- Endoderm = weak nuclear
- Mesoderm intra- embryo = strong nuclear
- Mesoderm extra- embryo = gravitational

Parallelism ontogenesis = cosmogenesis

Vascular vibratory equivalence

between

•4 biochemical pigments

and

- •4 Fundamental interactions
- •4 Fundamental embryologic layers
- •4 Atoms: Carbon, hydrogen, oxygen nitrogen
- 4 Nucleotides of D.N.A
- 4 Neurotransmitters
- •4 Secondary messengers

and

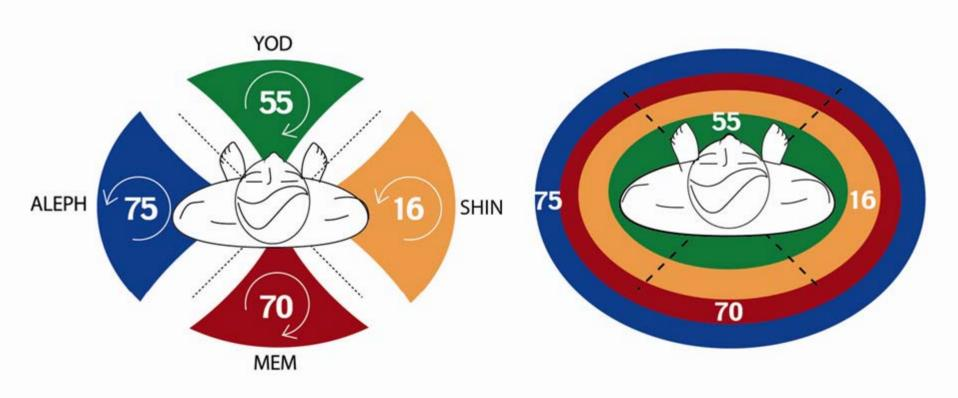
•Hieroglyphics, ancient ideograms(Hebraic, Sanskrit, Chinese)

Gave rise to

Vascular Semantic Resonance

Semantic resonance is the common axis to matter and antimatter

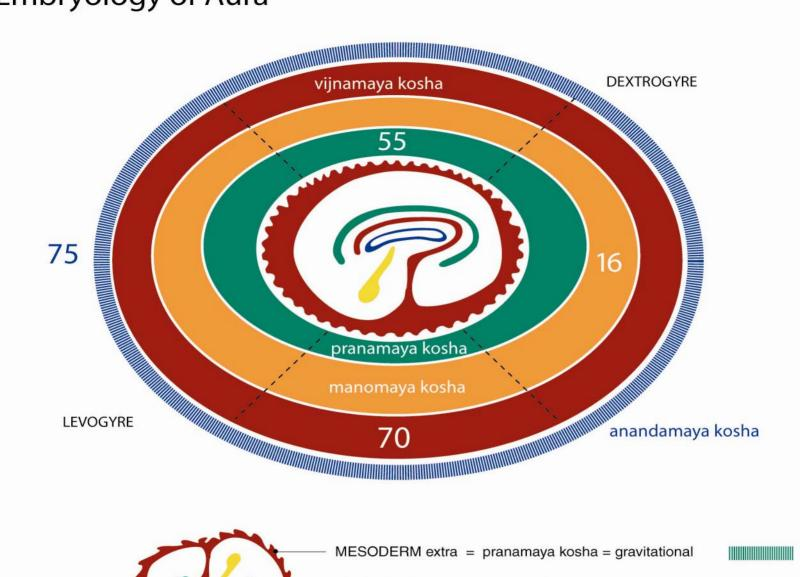
Vibratory spectrum matter/antimatter (aura)

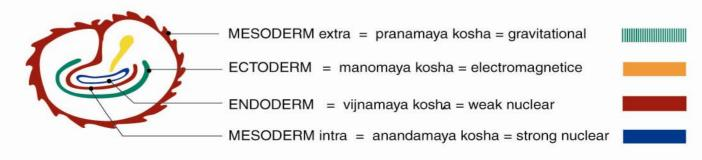


Vascular semantic resonance

- •A mesodermic phenomenon, bypassing the neuro-ectodermic sensory apparatus
- •Detects directly the meaning of geometric curves, ideograms and symbols
- Resonate to concepts.
- •Shows that matter resonates with quanta and antimatter with qualia
- Matter (electron) and Antimatter (positron) are « Complex Conjugates »
- •Each fundamental matter interaction communicates with a specific antimatter layer or kosha of Aura.
- Phase conjugation prevents annihilation ?
- •Semantic is the common axis to matter and antimatter

Embryology of Aura





Mesoderm extra-embryo or Chorion is wrapping all the embryo and resonates like Morula or undifferentiated stage.

The umbilical cord connects the rhythm of mother's universe with embryo cardiovascular Mesoderm which has its own rhythm.

Morula or/and Mesoderm extra-embryo resonates to

Gravitation
Protopsychism
Cosmic consciousness, Clear Light, NDE
Non local Mind
Ultimate reality
Wave Function
Degeneracy
Da - Sein

Endoderm resonates to Wave Function Collapse or Localization

Vascular Semantic Resonance showing identical vibratory spectra between Morula, Gravitation, Protopsychism and Wave Function suggests a common function of Potentialisation.

Collapse of Wave Function or Materialization belongs to Endoderm Liver Protein formation and Transcriptase.

Quanta are associated with matter transverse vibrations and Qualia with Antimatter longitudinal vibrations.

Semantic is the common vertical axis of Matter quanta and Antimatter qualia